## Teacher Pension Policy in Kentucky

A report card on the sustainability, flexibility and fairness of state teacher pension systems

| Kentucky's pension system ratings  |  |  |
|--|--|--|
| <b>Sustainability</b><br>Pension system is stable and well-funded.   |  |  |
| <b>Flexibility</b><br>Pension system is flexible and fair to all teachers.   |  |  |
| <b>Neutrality</b><br>Retiree benefits to teachers accrue uniformly<br>with each additional year of work.   |  |  |
| <ul> <li>fully meets goal </li> <li>nearly meets goal </li> <li>meets goal in part</li> <li>meets a small part of goal </li> <li>does not meet goal</li> </ul> |  |  |
|  |  |  |
| Snapshot of Kentucky's pension system  |  |  |
| Teacher pension system is well-funded (at least 90%).  |  |  |
| Teachers have the option of a fully portable primary pension plan.   |  |  |
| Teachars yest in three years or loss   |  |  |

#### Sna

| Teacher pension system is well-funded (at least 90%).                               | NO |  |
|---|----|--|
| Teachers have the option of a fully portable primary pension plan.                  | NO |  |
| Teachers vest in three years or less.   | NO |  |
| Teachers leaving early can take at least a partial employer contribution with them. | NO |  |
| Teacher and employer contribution rates are reasonable.                             | NO |  |
| Retirement eligibility is based on age only.  | NO |  |
| Pension benefits accrue in a way that treats each year of work uniformly.           | NO |  |

#### Kentucky's pension system characteristics

| Type of plan   | Defined benefit (DB)     |
|--|--------------------------|
| Unfunded liabilities (percent of system funded)                            | \$13,854,474,000 (51.9%) |
| Vesting period   | 5 years                  |
| Teacher contribution rate (percent of salary)                              | 12.9%                    |
| Employer contribution rate (percent of salary)                             | 29.2%                    |
| Basis for retirement eligibility   | Years of service         |
| Cost of living adjustments   | Fixed (automatic)        |
| Participation in Social Security   | No                       |
| Contributions teachers may withdraw from plans if they leave after 5 years | Less than own            |
| Policy for purchasing time for prior teaching or approved leave            | Limited                  |
| Cost per teacher of allowing retirement before age 65                      | \$841,158                |



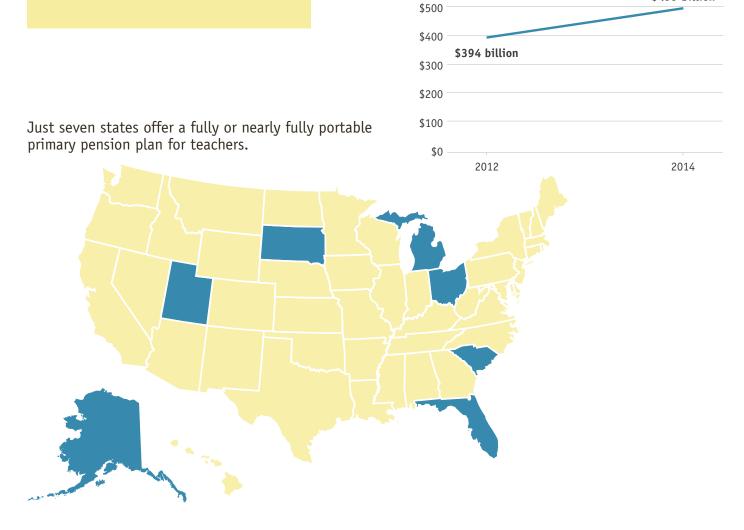
For more information about Kentucky and other states' teacher retirement policies, including full narrative analyses, recommendations and state responses, see www.nctq.org/statePolicy

9

# Teacher pension trends in the U.S.

Teacher pension system debt has reached a half trillion dollars.

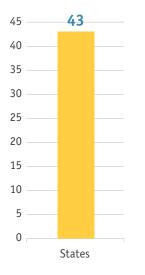
\$499 billion



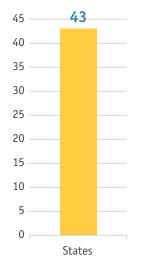
\$600

### Other indicators also reflect worrisome trends.

Number of states where pension funding ratios have decreased since 2008



Number of states that require excessive contributions of teachers, employers or both



Number of states that have increased teacher contribution rates since 2008

45

40

35

30

25

20

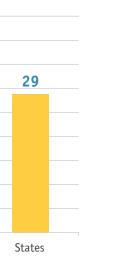
15

10

5

0

Number of states that have ten-year teacher vesting periods



45 \_\_\_\_\_\_ 40 \_\_\_\_\_\_ 35 \_\_\_\_\_\_ 30 \_\_\_\_\_ 25 \_\_\_\_\_ 20 \_\_\_\_\_ 15 \_\_\_\_\_ 10 \_\_\_\_\_ 5 \_\_\_\_\_ 0 \_\_\_\_\_

States