Teacher Pension Policy in California

A report card on the sustainability, flexibility and fairness of state teacher pension systems

California's pension system ratings
Sustainability Pension system is stable and well-funded.
Flexibility Pension system is flexible and fair to all teachers.
Neutrality Retiree benefits to teachers accrue uniformly

Reti with each additional year of work.

• fully meets goal • nearly meets goal • meets goal in part • meets a small part of goal • does not meet goal

Snapshot of California's pension system

Teacher pension system is well-funded (at least 90%).	NO	
Teachers have the option of a fully portable primary pension plan.	NO	
Teachers vest in three years or less.	NO	
Teachers leaving early can take at least a partial employer contribution with them.	NO	
Teacher and employer contribution rates are reasonable.	YES	
Retirement eligibility is based on age only.	YES	
Pension benefits accrue in a way that treats each year of work uniformly.	YES	

California pension system characteristics

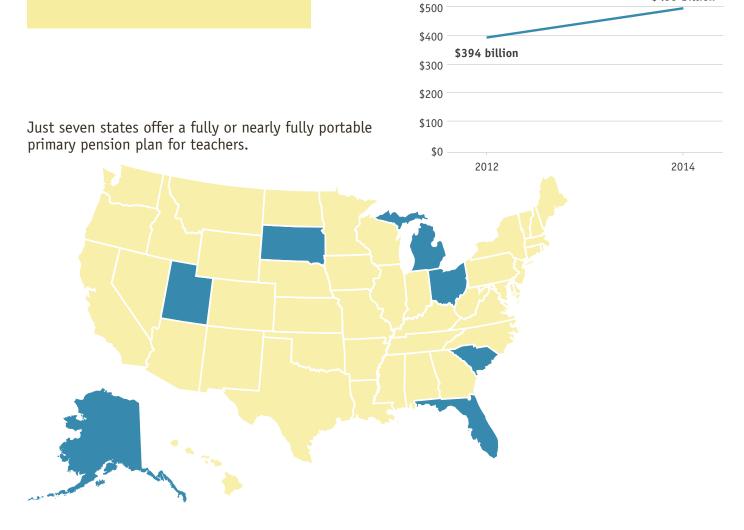
Type of plan	Defined benefit (DB)
Unfunded liabilities (percent of system funded)	\$73,667,000,000 (66.9%)
Vesting period	5 years
Teacher contribution rate (percent of salary)	8%
Employer contribution rate (percent of salary)	13.8%
Basis for retirement eligibility	Age only
Cost of living adjustments	Fixed (automatic)
Participation in Social Security	No
Contributions teachers may withdraw from plans if they leave after 5 years	Own with interest
Policy for purchasing time for prior teaching or approved leave	Unlimited (prior teaching); Limited (approved leave)
Cost per teacher of allowing retirement before age 65	\$344,476

For more information about California and other states' teacher retirement policies, including full narrative analyses, recommendations and state responses, see www.nctq.org/statePolicy

Teacher pension trends in the U.S.

Teacher pension system debt has reached a half trillion dollars.

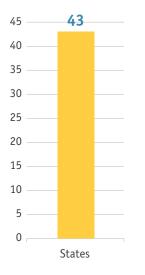
\$499 billion



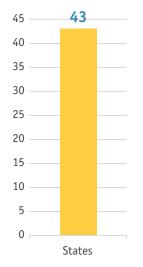
\$600

Other indicators also reflect worrisome trends.

Number of states where pension funding ratios have decreased since 2008



Number of states that require excessive contributions of teachers, employers or both



Number of states that have increased teacher contribution rates since 2008

45

40

35

30

25

20

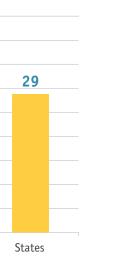
15

10

5

0

Number of states that have ten-year teacher vesting periods



States